## Metrics Credit Partners Diversified Australian Senior Loan Fund



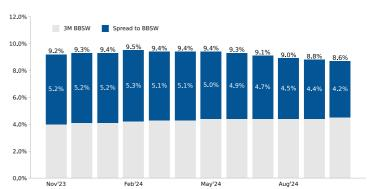
The Metrics Credit Partners Diversified Australian Senior Loan Fund is an open-ended unit trust registered with ASIC as a managed investment scheme. It invests in a diversified portfolio of primarily Australian corporate loans and other associated debt instruments, designed to broadly reflect the Australian corporate loan market. The fund offers investors direct exposure to Australia's bank dominated corporate loan market by investing in bilateral, club-style and syndicated loans and other debt assets provided to Australian public and private companies and projects. Net income is distributed monthly. The fund seeks to deliver a return of the benchmark (Bank Bills/BBSW 90 days) plus credit margin (+275-325 bps p.a. net) while adhering to fund parameters. The fund has an Issuer Rating of A- from S&P. Assets under management for the fund were \$8.1 billion as at 31st October 2024.

## **Fund Performance**

## **Net Returns**

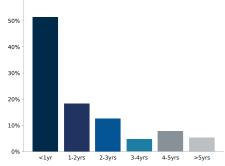
	1 MTH	3 MTH	1 YR	3 YR¹	5 YR¹	INCEP <sup>1</sup>
Net Return (%)	0.64	1.95	8.64	7.45	5.99	5.40
3M BBSW (%)	0.37	1.11	4.47	3.14	1.96	2.04
Spread (%)	0.27	0.84	4.17	4.31	4.03	3.36
Distribution (%)	0.64	1.95	8.61	7.45	6.00	5.19

## Trailing 12-months Net Returns<sup>2</sup>

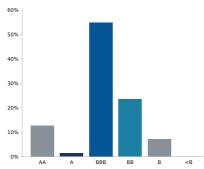


## **Fund Construction**

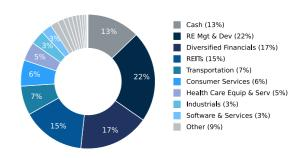
## Maturity Profile<sup>3</sup>







## Industry Diversification<sup>5</sup>



Sources: Metrics, Reserve Bank of Australia, Capital IQ and Bloomberg

## **Other Fund Settings**

Weighted Average Credit Rating	BBB
Investment Grade	69%
Senior Ranking	100%

Interest Duration (days)	39
Credit Duration (years)	1.8
Australian Domiciled	96%

## **Monthly Investment Activity**

New Investments	10
Exited Investments	8
Number of Individual Investments	212

## **Monthly Performance**<sup>6</sup>

NET RETURNS (BPS)	JAN	FEB	MAR	APR	MAY	JUN	JUL	AUG	SEP	ост	NOV	DEC	CYTD
2024	79	72	69	73	67	64	64	69	61	64			681
2023	70	63	74	71	73	72	80	81	74	80	76	77	892
2022	31	30	32	31	38	39	43	51	49	60	63	65	532
2021	26	26	29	27	30	28	27	28	28	27	29	29	334
2020	36	34	39	37	35	38	36	34	33	32	30	30	414
2019	44	43	45	45	43	38	37	34	32	34	34	36	465
2018	33	29	38	42	42	42	43	45	41	42	41	45	483
2017	36	32	36	36	36	35	38	36	38	39	30	39	431
2016	38	28	36	39	35	35	37	34	32	37	32	30	413
2015	45	39	41	39	34	36	38	39	36	38	37	38	460
2014	49	43	48	43	42	55	44	45	44	46	44	45	548
2013						44	48	46	63	74	52	50	377

# MCP Secured Private Debt Fund II



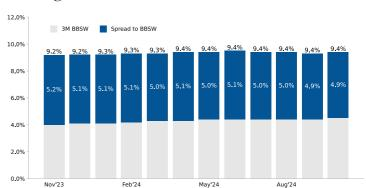
The MCP Secured Private Debt Fund II is an unregistered open-ended unit trust that invests in a portfolio of Australian corporate debt across mid-market corporate borrowers. The fund offers investors direct exposure to Australia's bank dominated corporate lending market by providing loans to predominantly sub-investment grade mid-market corporate borrowers. Net income is distributed monthly. The fund seeks to deliver the minimum hurdle return of the benchmark (Bank Bills/BBSW 90 days) plus credit margin (+400 bps p.a. net) while adhering to fund parameters. Assets under management for the fund were \$2.2 billion as at 31st October 2024.

## **Fund Performance**

### **Net Returns**

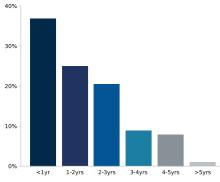
	1 МТН	3 МТН	1 YR	3 YR <sup>1</sup>	5 YR¹	INCEP <sup>1</sup>
Net Return (%)	0.76	2.23	9.37	8.19	7.62	7.85
3M BBSW (%)	0.37	1.11	4.47	3.14	1.96	1.89
Spread (%)	0.39	1.12	4.90	5.05	5.66	5.96
Distribution (%)	0.76	2.22	9.35	8.19	7.62	7.76

## Trailing 12-months Net Returns<sup>2</sup>

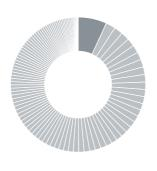


## **Fund Construction**

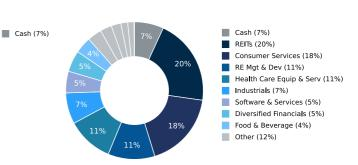
## Maturity Profile<sup>3</sup>



## **Borrower Diversification**



## Industry Diversification<sup>4</sup>



Source: Metrics, Reserve Bank of Australia, Capital IQ and Bloomberg

## **Other Fund Settings**

Weighted Average Credit Rating	N/A
Investment Grade	N/A
Senior Ranking	93%

Interest Duration (days)	34
Credit Duration (years)	1.9
Australian Domiciled	100%

## **Monthly Investment Activity**

New Investments	7
Exited Investments	2
Number of Individual Investments	100

## Monthly Performance<sup>5</sup>

NET RETURNS (BPS)	JAN	FEB	MAR	APR	MAY	JUN	JUL	AUG	SEP	ост	NOV	DEC	CYTD
2024	76	70	73	80	79	77	75	75	71	76			748
2023	70	66	72	67	78	73	80	76	70	78	76	78	883
2022	43	38	44	42	46	53	53	58	54	71	60	75	637
2021	51	48	79	46	45	41	40	48	47	47	54	50	596
2020	65	61	63	57	54	58	58	55	53	52	68	55	699
2019	68	59	76	75	65	52	52	57	47	58	67	57	733
2018	74	61	66	107	67	53	74	63	64	67	62	81	839
2017										92	66	71	229





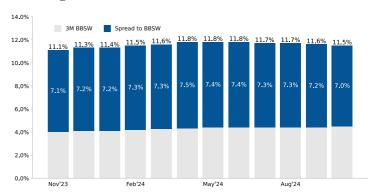
The MCP Real Estate Debt Fund is an unregistered open-ended unit trust that invests in a portfolio of Australian Commercial Real Estate (CRE) loans. The fund offers investors direct exposure to Australia's bank dominated CRE loan market by lending to Australian CRE borrowers and projects including office, retail, industrial, residential development and specialised real estate assets (hotels, healthcare, etc). Net income is distributed monthly. The fund seeks to deliver the minimum hurdle return of the benchmark (Bank Bills/BBSW 90 days) plus credit margin (+500 bps p.a. net) while adhering to fund parameters. The fund has an Issuer Rating of Afrom S&P. Assets under management for the fund were \$3.6 billion as at 31st October 2024.

## **Fund Performance**

## **Net Returns**

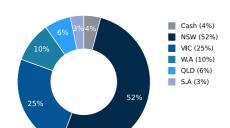
	1 MTH	3 MTH	1 YR	3 YR¹	5 YR¹	INCEP <sup>1</sup>
Net Return (%)	0.87	2.70	11.46	10.04	8.79	8.71
3M BBSW (%)	0.37	1.11	4.47	3.14	1.96	1.89
Spread (%)	0.50	1.59	6.99	6.90	6.83	6.82
Distribution (%)	0.84	2.69	11.46	10.10	8.88	8.69

## Trailing 12-months Net Returns<sup>2</sup>

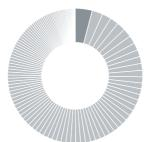


## **Fund Construction**

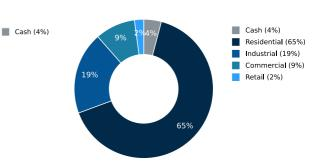
## Geographic Diversification<sup>3</sup>



## **Borrower Diversification**



## **Sector Diversification**



Source: Metrics, Reserve Bank of Australia, Capital IQ and Bloomberg

## **Other Fund Settings**

Weighted Average Credit Rating	N/A
Investment Grade	N/A
Senior Ranking	97%

Interest Duration (days)	21		
Credit Duration (years)	0.8		
Australian Domiciled	100%		

## **Monthly Investment Activity**

New Investments	3
Exited Investments	2
Number of Individual Investments	113

## Monthly Performance<sup>4</sup>

NET RETURNS (BPS)	JAN	FEB	MAR	APR	MAY	JUN	JUL	AUG	SEP	ост	NOV	DEC	CYTD
2024	94	93	91	89	88	90	90	97	84	87			901
2023	85	75	82	72	86	93	97	97	92	102	90	102	1071
2022	56	46	55	52	63	63	64	76	73	79	76	85	788
2021	50	53	73	49	52	52	47	48	54	52	55	66	651
2020	62	58	62	55	52	57	67	61	51	58	53	57	693
2019	70	61	80	85	93	77	66	68	61	64	60	70	855
2018	50	43	68	73	80	69	64	67	61	78	66	71	790
2017										76	54	56	186

## **MCP Credit Trust**

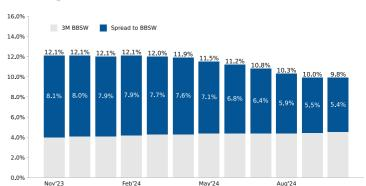


The MCP Credit Trust is an unregistered open-ended unit trust that invests in a portfolio of private market transactions throughout developed Asia (including Australia and New Zealand), primarily sub-investment grade or unrated debt products. The fund seeks to provide attractive risk-adjusted returns including opportunistically delivering upside capital gains while retaining a focus on capital stability, active risk management and downside capital preservation. Net income is distributed monthly. The fund seeks to deliver the minimum hurdle return of the benchmark (Bank Bills/BBSW 90 days) plus credit margin (+600 bps p.a.) with an all-in target return of 11-14% p.a. (net of fees). Assets under management for the fund were \$1.9 billion as at 31st October 2024

## Fund Performance Net Returns

	1 МТН	3 МТН	1 YR	3 YR¹	5 YR¹	INCEP <sup>1</sup>
Net Return (%)	0.90	2.10	9.84	12.83	11.53	11.32
3M BBSW (%)	0.37	1.11	4.47	3.14	1.96	1.91
Spread (%)	0.53	0.99	5.37	9.69	9.57	9.41
Distribution (%)	0.98	2.17	9.99	10.40	10.33	9.97

## Trailing 12-months Net Returns<sup>2</sup>

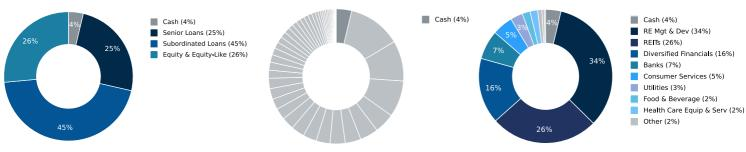


## **Fund Construction**

**Investment Type** 



# Industry Diversification<sup>3</sup>



Source: Metrics, Reserve Bank of Australia, Capital IQ and Bloomberg

## **Other Fund Settings**

Weighted Average Credit Rating	N/A
Investment Grade	N/A
Senior Ranking	29%

Interest Duration (days)	29
Credit Duration (years) <sup>4</sup>	1.0
Australian Domiciled	100%

## **Monthly Investment Activity**

New Investments	1
Exited Investments	1
Number of Individual Investments	45

## **Monthly Performance**

NET RETURNS (BPS)	JAN	FEB	MAR	APR	MAY	JUN	JUL	AUG	SEP	ост	NOV	DEC	СҮТД
2024	96	90	82	83	69	64	61	59	59	90			753
2023	98	85	94	84	106	94	100	101	92	101	95	97	1148
2022	69	59	64	58	72	65	61	72	79	78	75	94	846
2021	76	66	77	77	78	75	73	74	86	68	79	845	1674
2020	76	81	78	80	72	80	83	65	66	73	81	115	950
2019	-	115	112	78	67	153	96	76	63	62	64	80	966
2018												-	-

# MCP Wholesale Investments Trust (Multi Strategy Fund)



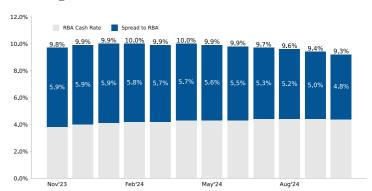
The MCP Wholesale Investments Trust is an unregistered open-ended unit trust that invests in wholesale funds managed by Metrics (multi strategy fund currently invested in the Metrics Credit Partners Diversified Australian Senior Loan Fund, the MCP Secured Private Debt Fund II and MCP Real Estate Debt Fund). The fund offers investors monthly cash income, low risk of capital loss and portfolio diversification, by actively managing loan portfolios across a range of industries. Metrics seeks to implement active strategies designed to balance delivery of the attractive returns while seeking to preserve investor capital. Net income is distributed monthly. The fund seeks to deliver the minimum hurdle return of the benchmark (RBA Cash Rate) plus credit margin (+325 bps p.a. net) while adhering to fund parameters. Assets under management for the fund were \$5.8 billion as at 31st October 2024.

## **Fund Performance**

## **Net Returns**

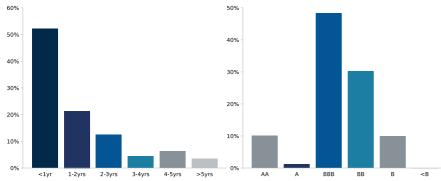
	1 MTH	3 MTH	1 YR	3 YR¹	5 YR¹	INCEP <sup>1</sup>
Net Return (%)	0.70	2.12	9.27	8.19	6.97	6.73
RBA Cash Rate (%)	0.37	1.10	4.43	2.99	1.89	1.75
Spread (%)	0.33	1.02	4.84	5.20	5.08	4.98
Distribution (%)	0.70	2.13	9.27	8.20	6.98	6.71

## Trailing 12-months Net Returns<sup>2</sup>

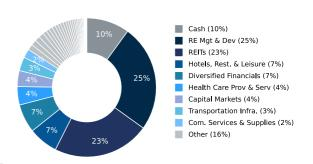


## **Fund Construction**

## Maturity Profile<sup>3</sup>



## Industry Diversification<sup>4</sup>



Sources: Metrics, Reserve Bank of Australia, Capital IQ and Bloomberg

## Other Fund Settings<sup>5</sup>

Weighted Average Credit Rating	BBB-
Investment Grade	60%
Senior Ranking	98%

Interest Duration (days)	34
Credit Duration (years)	1.6
Australian Domiciled	97%

**Credit Quality Diversification** 

## **Monthly Investment Activity**

New Investments	12
Exited Investments	9
Number of Individual Investments	319

## **Monthly Performance**<sup>6</sup>

NET RETURNS (BPS)	JAN	FEB	MAR	APR	MAY	JUN	JUL	AUG	SEP	ост	NOV	DEC	CYTD
2024	81	75	74	77	73	71	70	75	66	70			730
2023	75	67	77	72	78	78	86	86	78	86	80	82	944
2022	40	36	40	38	46	48	50	58	55	68	66	72	617
2021	35	37	46	35	39	36	34	36	38	37	40	41	454
2020	48	44	48	47	42	45	54	47	41	41	43	44	544
2019	54	50	59	59	58	50	46	46	42	46	46	47	603
2018	42	35	48	59	55	49	54	53	50	54	51	57	607
2017										45	40	42	127

## **Contact Details**



## About Metrics Credit Partners

Metrics is an alternative asset manager with expertise in fixed income, private credit, equity and capital markets. Metrics has significant experience in corporate and institutional lending and currently manages assets of ~\$21 billion. Metrics Investment Team is comprised of senior and experienced market specialists with on average 30 years' experience investing in and managing corporate debt assets (loans, bonds and associated products). Metrics has the capability to support investors looking to access corporate debt including listed and unlisted corporates, infrastructure, leveraged & acquisition and property debt, across the entire credit spectrum.

## **Metrics Credit Partners**

## **Justin Hynes**

+61 439 457 256 justin.hynes@metrics.com.au

#### **Andrew Tremain**

+61 418 747 439 andrew.tremain@metrics.com.au

#### **Andrew Lockhart**

+61 410 544 684 andrew.lockhart@metrics.com.au

### **Graham McNamara**

+61 403 067 008 graham.mcnamara@metrics.com.au GPO Box 3491 Sydney NSW Australia 2001 www.metrics.com.au

#### **Investor Relations**

InvestorRelations@metrics.com.au

## Purpose

This document has been prepared by Metrics Credit Partners Pty Ltd AFSL 416146 (Metrics) on a confidential basis for distribution only to professional and sophisticated investors in Australia whose ordinary business is to buy or sell investments of the type described in this document in circumstances where disclosure is not required to be made to investors under the Corporations Act 2001 (Cth) ("Corporations Act").

It is not intended for, and should not be distributed to, any other person and it must not be distributed to any person who is a retail client for the purpose of the Corporations Act or to any person outside of Australia. This document is not a Product Disclosure Statement or Prospectus required to be lodged with the Australian Securities and Investments Commission in accordance with the Corporations Act and it does not contain all of the information that such a Product Disclosure Statement or Prospectus is required to contain or that an offer document for the products described herein would contain. It is not an offer of interests in respect of any financial product.

Terms and service providers in respect of the Metrics Credit Partners Diversified Australian Senior Loan Fund, the MCP Real Estate Debt Fund, the MCP Secured Private Debt Fund II, the MCP Credit Trust and the MCP Wholesale Investments Trust are current as at the date of this document and are subject to change without notice.

## Responsibility for Information

Metrics has prepared this document from sources it believes to be correct and based on the information available to it and the facts and circumstances in existence as at the date of this document. Neither Metrics nor any of its related entities, associates, officers, employees or agents make any representation or warranty, express or implied as to or assume any responsibility or liability for the authenticity, origin, validity, accuracy or completeness of any information, statement or opinion contained in this document or in any accompanying, previous or subsequent material or presentation. To the maximum extent permitted by law, Metrics and each of its related entities, associates, officers, employees or agents disclaims all and any responsibility or liability for any loss or damage which may be suffered by any person relying upon any information contained in, or any omissions from, this document.

This document has been prepared without taking into account any particular person's objectives, financial situation or needs; does not purport to identify the nature of specific market or other risks associated with any investments described within it; and does not constitute any legal, taxation, investment or accounting advice. All information in this document is indicative, is based on certain assumptions and current market conditions and is subject to change without notice. No information contained in this document constitutes a prediction or forecast as to the performance of any investments. Any historical information contained in this document is provided by way of illustration only, past performance is not a guide to future performance and actual performance may differ materially. Assumptions upon which financial illustrations are based may differ from actual circumstances. No reliance should be placed on the information in this document and any investment decision should be based only on the information in final offer documents and the purchaser's own due diligence, inquiry, assessment and advice in respect of the products and investments described herein.

## Confidential

This document and all of the information contained in it must not be disclosed to any person or replicated in any form without the prior written consent of Metrics.