

# Performance report | 31 October 2024

# 4D Global Infrastructure Fund (Unhedged)

### Overview

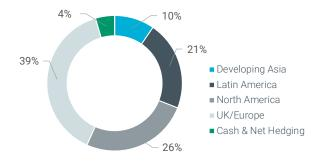
4D Infrastructure is a boutique asset manager investing in listed infrastructure companies across all four corners of the globe. Our investment objective is to identify quality infrastructure companies that are trading below fair value and have sustainable, growing earnings combined with sustainable, growing dividends. The 4D Global Infrastructure Fund (Unhedged) aims to outperform the OECD G7 Inflation Index + 5.5% p.a. over the medium to long term (before fees). It is currency unhedged.

#### Net returns

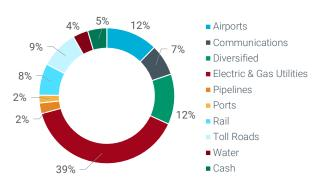
	1 mth	3 mths	1 year	3 years p.a.	5 years p.a.	Since inception <sup>2</sup> p.a.
Fund	0.63%	2.17%	16.98%	8.77%	5.57%	9.20%
Benchmark <sup>1</sup>	0.63%	1.81%	8.30%	10.42%	9.40%	8.53%
Value added	0.00%	0.36%	8.68%	-1.65%	-3.83%	0.67%
FTSE Global Core Infra 50/50 Net Total Return Index (AUD) <sup>3</sup>	3.11%	3.62%	23.35%	9.35%	5.57%	8.93%
S&P Global Infra. Net Total Return Index (AUD) <sup>4</sup>	4.55%	6.75%	27.61%	11.85%	6.44%	8.80%

Performance figures are net of fees and expenses.

# Regional breakdown



# Sector breakdown



# Top 10 positions

Stock	End weight %
Sempra Energy	5.76
Cellnex	5.47
Iberdrola	5.01
National Grid	3.95
NextEra Energy	3.81
Jasa Marga	3.69
American Water	3.65
Ferrovial	3.50
Aena	3.47
SSE	3.43
Total	41.75



Value added' calculation does not use rounded performance figures. Past performance is not indicative of future performance.

## Portfolio performance review

The 4D Global Infrastructure Fund (Unhedged) was up a net 0.63% (AUD) in October, inline with the benchmark's return of 0.63% but underperforming the FTSE 50/50 Infrastructure Index which was up 3.11% (AUD). Currency added 332bps to performance.

The strongest performer for October was US midstream operator Williams Co +14.7% buoyed by a potential Trump election victory.

The weakest performer in October was European renewable operator, EDPR, down 21.2% on fears of a potential Trump election victory.

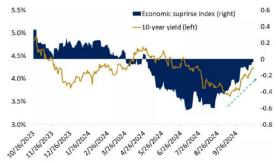
Markets remain volatile on the outlook for inflation, economic growth and the state of the labour market as well as geopolitical concerns. Most developed market Central Banks are at (or past) peak policy rates. However, there remains a fine balancing act between holding rates in restrictive territory too long and hitting activity – and loosening too quickly before inflation is sustainably within target ranges. Listed infrastructure, as an asset class, fundamentally can do well in either scenario - with explicit or implicit inflation hedges and long-term predictable earnings profiles underpinned by contract or regulation.

#### Month in review

Global equities (-0.9%) and bonds sold off in October as bond yields rose in the US. After hitting year lows in September of 3.60%, yields rose 50bps in October to 4.28%. This was due to stronger US economic data, as well as improving odds of a Republican Trump sweep in the US elections on November 6. Trump is broadly seen to be inflationary with higher tariffs, greater fiscal spending and debt resulting in a higher outlook for long term rates, as well as looser regulation (banking, crypto, energy).

On the economic front, the US remains resilient with recession probabilities continuing to drop – Q4 GDP is running at 2.8% annualised, well above long term trend (according to Atlanta Fed GDPNow estimate). Labour market strength continued after two months of weaker than expected labour reports and downward revisions – non-farm payrolls added 254k vs 150k expected, with the unemployment rate also dropped 0.1% to 4.1%. Core inflation was also 10bps higher than expected in September (+0.3%). Lastly, US core (control group) retail sales were stronger than expected at 0.7% month on month, vs 0.3% expected and 0.2% in the prior month.

Chart 1; Positive economic surprises & increasing 10y yields



Source; Edward Jones, Citi

These strong data prints (labour market, inflation, retail sales) pushed back rate cut expectations after the bigger than expected 50bps Fed cut earlier in September. At the end of October the market was pricing 5x Fed cuts to the end of 2025, from 8x at the start of the month.

After gaining 21% in September, Chinese equities were down 3% in October (CSI 300) as policy intention announcements were underwhelming – China's National Development and Reform Commission (NDRC) did not announce any new stimulus at its briefing, whilst indicating confidence in achieving the official growth target of "around 5%" this year. The market continues to want additional follow up detail on a fiscal policy package – the amount of long term bond issuances and its use (repaying local government debt and absorbing excess unsold developer inventory). Some additional property specific measures were announced, notably an expansion of the "whitelist" of property projects supported by government funding.

On the data front, the National Day holidays saw positive domestic tourism numbers- with domestic tourist trips +5.9% on 2023 and spend +6.3% (765mn trips during the October Golden Week holidays). Positively, activity data released at the end of October showed a broad based pick up in economic activity across manufacturing and services, returning to expansion for the first time in six months (Purchasing Managers Index). Key is for the positive activity data to sustain itself after the September stimulus.

Chart 2- China PMI's broad based pick up in October activity



Source- UOB

European growth continues to be sluggish, with continued softness in activity indicators. The ECB cut rates 25bps in October, the third cut this year. Disinflation continues, with Euro area inflation falling further below the 2% target to 1.7% in September vs 2.2% in August, dragged lower by energy and services.

In the UK, gilts and inflation expectations increased after a fiscally expansive budget was announced. Government debt issuance is set to increase along with taxes.

In Japan, the incumbent Liberal Democratic Party (LDP) suffered a crushing defeat after the new party leader Ishiba called a snap election earlier in the month. The LDP lost it's parliamentary majority and is negotiating with coalition parties to form government. There continues to be a lot of public discontent from slush fund scandals and lawmaker donations.

In Indonesia, it's eighth President was sworn in on October 20 after elections earlier in the year. President Prabowo Subianto is seen as broadly market neutral, with domestic priorities including food security, higher social welfare, anticorruption and better governance.

### Fund details

Feature	Information			
APIR code	BFL0019AU			
Investment manager	4D Infrastructure			
Portfolio manager	Sarah Shaw			
Reporting currency	A\$ Unhedged			
Recommended investment period	Five years			
Cash limit	10%			
No. of securities	35			
Application/redemption price (AUD) <sup>5</sup>	1.7505/1.7435			
Distribution frequency	Quarterly			
Management fees and costs <sup>6</sup>	1.00% p.a. (including GST)			
Performance fee <sup>7</sup>	10.25% p.a. (including GST)			
Buy/sell spread	+/- 0.20%			
Minimum investment (AUD)	25,000			

### How to invest

The Fund is open to investors directly via the PDS (available on our <u>website</u>), mFund (code: 4DI01) or the following platforms. Visit <u>How to invest</u> to find out more.

#### **Platforms**

Super)

Mason Stevens

AMP North
BT Asgard (Panorama)
CFS (FirstWrap, Edge)
Dash
Hub24 (Super, IDPS)
Macquarie Wrap (IDPS,

Wrap Service, IDPS)
OneView
Powerwrap (IDPS)
Praemium (Non Super, Super)

Netwealth (Super Service,

# Get in touch



4Dinfra.com



client.experience@bennelongfunds.com



1800 895 388 (AU) or 0800 442 304 (NZ)

- 1 OECD G7 Inflation Index + 5.5%.
- 2 Inception date is 7 March 2016.
- 3 The reference index is the FTSE Global Core Infrastructure 50/50 Net Total Return in AUD. This is provided as an indictive comparison only and is not the Fund Benchmark.
- 4 The reference index is the S&P Global Infra AUD Net Total Return Index. This is provided as an indictive comparison only and is not the Fund Benchmark.
- 5 All unit prices carry a distribution entitlement.
- 6 Management fees and costs consist of annual management fee rate and capped recoverable expenses. For a detailed split of the fees and costs, please refer to the fund(s) PDS.
- 7 Performance fee is 10.25% (including GST net of reduced input tax credits) of any amount by which the investment return is greater than the return of the benchmark (OECD G7 inflation index + 5.5% per annum). All values are in Australian dollars.

This information is issued by Bennelong Funds Management Ltd (ABN 39 111 214 085, AFSL 296806) (BFML) in relation to the 4D Global Infrastructure Fund (Unhedged). The Fund is managed by 4D Infrastructure, a Bennelong boutique. This is general information only, and does not constitute financial, tax or legal advice or an offer or solicitation to subscribe for units in any fund of which BFML is the Trustee or Responsible Entity (Bennelong Fund). This information has been prepared without taking account of your objectives, financial situation or needs. Before acting on the information or deciding whether to acquire or hold a product, you should consider the appropriateness of the information based on your own objectives, financial situation or needs or consult a professional adviser. You should also consider the relevant Information Memorandum (IM) and or Product Disclosure Statement (PDS) which is available on the BFML website, bennelongfunds.com, or by phoning 1800 895 388 (AU) or 0800 442 304 (NZ). Information about the Target Market Determinations (TMDs) for the Bennelong Funds is available on the BFML website. BFML may receive management and or performance fees from the Bennelong Funds, details of which are also set out in the current IM and or PDS. BFML and the Bennelong Funds, their affiliates and associates accept no liability for any inaccurate, incomplete or omitted information of any kind or any losses caused by using this information. All investments carry risks. There can be no assurance that any Bennelong Fund will achieve its targeted rate of return and no guarantee against loss resulting from an investment in any Bennelong Fund. Past fund performance is not indicative of future performance. Information is current as at the date of this document. 4D Infrastructure Pty Ltd (ABN 26 604 979 259) is a Corporate Authorised Representative of BFML.