

# AFM Fund Review Pengana Absolute Return Asia Pacific Fund

Apr-17 +0.70 % Latest 12 Months -3.72 %

## **Key Points:**

Pengana is a boutique Sydney-based fund manager part-owned by National Australia Bank (NAB) with a range of Australian and global equity strategies.

□ The Pengana Absolute Return Asia Pacific ("PARAP") Fund is managed by Antonio Meroni, plus a team of four, including a portfolio manager, research, risk and support staff. The Fund is a feeder fund into a Cayman Islands AUD share class fund.

□ The Fund invests both long and short in Asia Pacific equities, including in Australian and New Zealand, after a stock specific "event" has either occurred or been announced. The portfolio aims to be uncorrelated to the underlying equity markets.

Risk controls include limits on individual positions as well as gross and net exposure. Limits are in place for option exposure and cash borrowing, with stop loss limits on individual positions.

#### Management Company Overview:

Pengana Holdings Pty Limited was founded in 2003. Subsequently National Australia Bank acquired a 49.9% interest which is held by NAB Asset Management, and controls 3 out of 7 board seats but is not involved in the day-to-day running of the business. The majority of Pengana Holding's remaining shareholding is held by directors and staff.

Pengana Capital Ltd ("Pengana") is a 100% subsidiary of Pengana Holdings, and now has operations in Singapore and Melbourne. Pengana manage six active equity strategies with global investments, and a combined FUM of \$2bn. Pengana provides core administrative services such as licencing, legal, compliance, accounting, marketing & distribution, and client services to each underlying fund. This allows the senior members of the underlying portfolio manager, (who have rights to a proportion of their fund's respective profitability) to focus on the markets and implementation of their individual strategies.

The Pengana Absolute Return Asia Pacific Fund was established in 2008 by portfolio managers Antonio Meroni and Vikas Kumra.

Meroni, the Senior Fund Manager, is Sydney-based and has overall portfolio management and construction responsibility. He is responsible in allocating capital between strategies, monitors and controls all trading activity, and oversees and manages portfolio risk. Meronia holds a CFA and has 26 years' experience in financial markets, 16 of which were in Asian equity and convertible bond markets. He previously worked in senior positions in Singapore and Tokyo, including managing the RHA Asia Special Events Fund at Rubicon Asset Management,

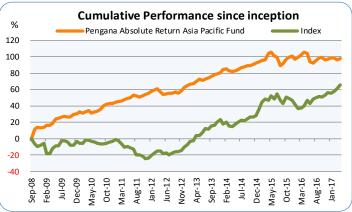


Key Performance Statistics	Pongana	Index*
	Pengana	
Apr-17	0.70	2.74
Annualised Return	8.26	6.04
Latest 3 Months	-0.50	6.14
Latest 6 Months	-0.93	9.51
Latest 12 Months	-3.72	18.56
Latest 24 Months p.a.	-1.56	6.02
Latest 36 Months p.a.	2.74	12.95
Latest 60 Months p.a.	4.74	14.32
% Positive Months	75.73	59.22
Best Month	11.76	7.97
Worst Month	-4.98	-13.65
Largest Drawdown	-7.99	-24.11
Average +ve Return	1.33	2.63
Average -ve Return	-1.40	-2.55
Annualised Standard Deviation	6.20	11.47
Downside Deviation (Since Inception)	3.45	8.22
Sharpe Ratio (Since Inception)	0.83	0.30
Sortino Ratio	1.41	0.34
*Indox is AEM Asia Pacific Indox adjuste	d since Fund's Incon	tion

\*Index is AFM Asia Pacific Index adjusted since Fund's Inception

and previously held a senior portfolio management positon at Credit Suisse.

Kumra is based in Singapore and has 11 years' experience, having previously worked for a proprietary corporate performance and valuation arm of Credit Suisse in Singapore.



						0 /							
Perform	nance - Ne	t of Fees (	%)			Peng	ana Absolu	ute Return	Asia Pacifi	c Fund			
Year	Jan	Feb	Mar	Apr	May	Jun	Jul	Aug	Sep	Oct	Nov	Dec	YTD
2017	0.86	-0.04	-1.15	0.70	-	-	-	-	-	-	-	-	0.36%
2016	-2.02	1.10	1.68	1.32	-0.56	-4.90	-0.97	1.63	1.67	0.43	-1.65	0.37	-2.10%
2015	1.03	0.70	0.42	3.87	1.00	-2.39	-0.80	-4.98	1.02	2.97	1.31	0.72	4.67%
2014	2.00	0.48	-1.30	-0.43	0.16	1.04	1.18	0.60	0.62	0.00	0.98	0.74	6.20%
2013	1.81	0.83	0.60	1.31	1.63	-0.92	1.09	1.03	0.88	1.10	0.43	1.22	11.55%
2012	1.51	1.02	0.73	-2.49	-1.60	0.10	0.45	0.38	0.88	-0.82	2.08	2.00	4.21%
2011	0.84	0.88	0.18	1.14	1.28	0.55	1.75	-0.40	-1.15	1.51	0.58	1.31	8.76%
2010	1.32	-0.97	0.92	1.48	-2.34	0.96	1.01	1.83	2.83	1.27	0.89	-0.06	9.44%
2009	0.71	1.76	-0.04	2.31	4.38	0.69	1.37	0.70	-0.96	0.50	1.91	1.13	15.35%
2008	-	-	-	-	-	-	-	-	-	11.76	2.10	-0.65	13.36%

# Australian Fund Monitors Trusted Targeted Research

# AFM Fund Review Pengana Absolute Return Asia Pacific Fund

Apr-17 +0.70 % Latest 12 Months -3.72 %

He has a First Class Honours degree in Accountancy from Nan Yang Technical University in Singapore. Kumar focuses on nondirectional trades such as M&A.

Kumra and the other members of the investment team reside in the Singapore office. Jingqing Hong is an analyst and responsible for analysing corporate events. Previously, Hong worked as an Analyst Graduate Trainee at Societe General Corporate and Investment Banking where he worked in cross-asset solutions and global markets sales and trading.

Vivien Lee and Lee Ann Lee are both Middle Office Data Analysts. Lee Ann has been with Pengana since 2012 and brings over 16 years of experience in fund administration and operations in the financial industry. Most recently, she was with Cavenagh Capital as the operations manager focusing on the fund accounting and the operational aspects of the global macro fund.

In March 2016, Vivien Lee joined Pengana. She is responsible for performing daily reconciliations and derivative clearing and processing. Prior to this, Lee was an Operations Officer at ABN AMRO where she conducted the settlement function for derivatives transactions.

Meroni and Kumra have a strong alignment with investors and therefore each have a 25% holding in the Fund's Management company. NAB and Pengana also have an effective holding of 25% each.

## **Investment Strategy**

The investment strategy is based on investing long and short in companies involved or subject to corporate events and which can deliver alpha by trading when such an event occurs. A combination of the Manager's experience, thorough research and continuous back-testing identify the most attractive of these opportunities.

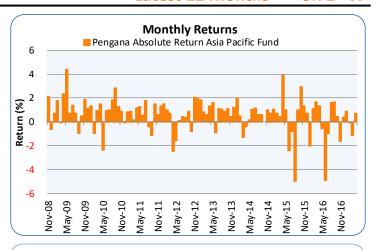
The events are divided into two major categories:

Firstly; Non-Directional strategies which include Mergers and Acquisitions, Capital Structure Arbitrage and Stub Trades and secondly;

Directional strategies, such as Earnings Surprises, Share Buy-Backs and events such as Index Changes and Directors' Trades.

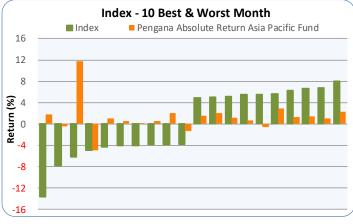
Each event type is assessed both on its fundamentals and by back-testing the likely impact on each company's share price. For example, the Manager's research shows that earnings surprises, either above or below expectations, affects share price performance for up to a month after the announcement. As such the Fund would go long or short the stock immediately after the announcement to capture the expected price movement. In evaluating an earnings surprise the analysis would include factors such as cyclicality, price movement pre and post-announcement, momentum of EPS revisions, interpretation of forward looking statements (if any), and variation to market consensus.

The Manager believes their knowledge and depth of research into each event allows skill-based, non-cyclical, absolute returns. The research also indicates that securities undergoing a corporate event react much more to the event than the



Monthly Return Distribution since inception





## **Performance Review**

□ Since inception of the Australian retail feeder fund the anualised return has been well above the Asia Pacific Equity Index with volatility around one-half of the index. The Sharpe and Sortino ratios are above the Index showing that risk is being well rewarded. More recently the Fund has under-performed in a strong market.

□ The Fund's risk characteristics indicate the effectiveness of the strategy and its risk controls with over 75% positive months.

Downside deviation is well below that of the Index as is the largest drawdown. The Fund's correlation with the index is negligible indicating that performance is being driven by the portfolio team's investment strategy and implementation decisions.



# AFM Fund Review Pengana Absolute Return Asia Pacific Fund Apr-17 +0.70 %

Latest 12 Months -3.72 %

movement of the underlying market, resulting in a low correlation to the market's return.

## **Investment Process**

The core of the process is to actively select the best opportunities, and then to allocate capital based on the expected reward and risk. The research for security selection has three components;

1) Quantitative back-testing to understand the event's potential behaviour,

2) Evaluation of the deal, and the event's fundamentals, including factors such as terms, competition issues, target and acquirer management styles, and deal conditionality amongst others, and:

3) Company Fundamentals to quantify the pay-off of an event.

The Manager has systems which allow constant monitoring of each strategy, along with identification and assessment of new investment opportunities. For example, in the case of M&A transactions, which form the major portion of the Fund's capital allocation, the system will monitor spreads, and other information to assess the optimal portfolio weighting.

The research process also monitors the risk profile of deals and changes to any fundamental information over time, as well as providing overall portfolio exposure and risk levels which is then used to rank deals on a risk-return basis.

The size of each position depends on the expected risk adjusted returns while taking account of the liquidity and volatility of the stocks involved. As a guide, positions do not exceed 30% of "stressed volume", defined as the lowest 20 days' volumes over the previous 12 months. Also considered are the ability to hedge, the availability of pair candidates, as well as the average bid-ask size.

For M&A events the average long position is 3 to 5.5% of NAV, and the average short position 2 to 5%. The Fund aims to be well diversified across the various event strategies, and will usually hold 40-80 positions (and possibly 80 to 120 investments) with an average holding period of 3-6 months.

In keeping with the Fund's absolute return focus the Manager will eliminate market risk where appropriate by hedging market and foreign currency risks. Market risk is usually hedged through the use of index futures, while foreign exchange risk is hedged using forward FX contracts, or by funding in local currency. Since inception the Fund has averaged a net equity market exposure of around 10%, and average gross exposure of 160%.

To hedge non-M&A strategies the Manager may short futures, use listed or OTC options, and short sell stock. In the case of M&A investments with scrip offers the Manager will short the bidders' shares, while going long the target company's stock for the duration of the transaction.

The range of potential strategies derived from event driven transactions means the Manager can invest in a range of securities including shares, preference shares, convertible securities, equity swaps and other instruments. The Fund does not invest in distressed debt situations. The fund can borrow up to 50% of the long portfolio and aims to be fully invested at all times. Since inception gross exposure has been close to 250% during periods of significant M&A activity.

The Fund invests across a range of Asian markets and, depending on the specific market and whether the investment is long or short, this may be either via swaps or physical investment. For example, long investments in Korea are made via physical stock, while shorting is executed through a total return swap

## **Risk Controls**

As the Fund aims to generate alpha from event driven inefficiencies as opposed to the overall market's direction, risk controls are critical to avoiding significant drawdowns. The Fund has a number of risk controls and limits as shown below.

<b>Risk Management</b>								
		<ul> <li>5 % of NAV for cross border schemes of arrangement, directional event trades, stubs and equity structure arbitrage.</li> </ul>						
Maximum Individual Long Position	• 10 % of NAV for tender offers and schemes of arrangement with domestic buyers.							
	•	20% of NAV for uncondition	onal M&A o	ffers.				
	•	-5% of NAV for cross bor						
	arrangement, directional event trades, stubs and equity structure arbitrage.							
Maximum Individual								
Short Position	<ul> <li>-10% for tender offers and schemes of arrangement with domestic buyers.</li> </ul>							
	•	<ul> <li>-20% of NAV for unconditional scrip deals.</li> </ul>						
Net Exposure	•	-25% to 125%						
Gross Exposure	•	0% to 250%						
Stop Loss Limit	•	50 bps of NAV (per positi	on)					
Cash Borrowing Limit	•	50% of NAV						
<b>Country Exposure</b>	s	Minimu	m N	/laximum				
Japan, Australia		0%		50%				
Hong Kong, China, Tai S Korea, Singapore, M India, New Zealand			35%					
Indonesia, Philippines	s, Tł	nailand 0%		10%				
Strategy Exposure	S	Minimum	Max	timum				
Merger Arbitrage			0%	100%				
Capital Management			0%	50%				
Earnings Surprises			0%	50%				
Insiders Trades			0%	50%				
Index Changes			0%	50%				
Capital Structure Arb	itra	ge	0%	50%				
Cross Borders Arbitra	ige		0%	50%				
Sub Trades			0%	50%				
Pre-IPO			0%	25%				



## AFM Fund Review Pengana Absolute Return Asia Pacific Fund Apr-17 +0.70 % Latest 12 Months -3.72 %

## **Portfolio Risk Controls**

Each trade idea is approved by Meroni, with most dealing is implemented through Direct Market Access (DMA), although specialist brokers used for execution management where they have an appropriate market expertise. There are limits in place to avoid trade errors when using DMA and internal systems also monitor pre-trade limits.

Net and gross exposure, position size, leverage, liquidity and daily trading risk limits are monitored on a daily basis by Penganga's CIO and Risk Manager, Nick Griffiths to ensure that all are adhered to. All positions are also evaluated weekly by the Risk Committee, which in addition to Griffiths includes Pengana's COO and Operations Manager, Katrina Glendenning.

Positions are monitored in real time, and if any reaches -0.5% of NAV the investment managers meet with Griffiths to discuss whether the position should be added to, exited, or a new hedging strategy implemented. Macro and systematic risks are monitored using independent research sources and risk information providers to ensure that the portfolio does not have any unexpected risk factors as a result

An external factor-based risk model is used to assess total risk, factor exposures, Value at Risk, liquidity and style exposure.

## **Operational, Business Risk and Compliance**

The size and liquidity of the portfolio as well as risk limits, coupled with the investment team, assist in reducing operational and business risk.

Operational and business risk are further reduced as a result of the umbrella of Pengana having interests in a variety of funds and providing back office, operational and compliance functions, as well as distribution & investor relations. As Pengana has offices in Sydney, Melbourne and Singapore, all staff are able to operate from any of these locations.

Trading can occur from remote locations for all Pengana Funds. All files from all the offices are replicated on-line in real time with access to 24/7 support from all computer and service providers. Pengana maintains a weekly back-up of its system.

Key man risk is focused on Meroni, but is mitigated to a degree as the team is well staffed both in terms of numbers and experience, particularly Vikas Kumra in Singapore.

The risk processes in place, and a detailed compliance regime make it less likely investors would be at risk in the event of any long term absences, with the Risk Manager having complete authority over the portfolio in unforeseen circumstances.

## Structure, Terms & Conditions and Fees

The Fund is an Australian unit trust which is a feeder fund into the Cayman based Pengana Events (Offshore) Fund, which in turn feeds into a Cayman based Master Fund.

The Fund break-even is \$US75m and therefore at current levels is profitable. The management fee is 1.5% pa paid monthly, with a buy/sell spread of 0.25% charged to the Fund. Expenses borne by the fund are expected to be no more than 0.30% of FUM.

A performance fee is charged of 20.5% above a hurdle of the monthly average of the daily RBA Cash, with a high water mark.

This fee is accrued and is paid monthly. If the Hurdle is to be changed, Pengana will provide Investors with at least 90 days' notice of any such change. Pengana does not anticipate changing the current Hurdle over the life of this PDS.

Pengana Absolute Return	Asia Pacific Fund
Strategy	Equity Market Neutral
Domicile	Australian feeder fund into Cayman Master
Investor Type	Retail
Min. Investment	\$20,000
Addit. Investment	\$5,000
Management Fee	1.50%
Performance Fee	20.50%
Hurdle	RBA Cash rate with High Water Mark
Min. Term	NA
Redemption	Daily
Inception Date	Oct-08
Strategy Capacity	\$500m
Status	Open

The minimum investment is \$20,000, and the minimum additional investment is \$5,000. The Manager estimates that the overall strategy capacity is \$US500m. The Fund is currently available on twelve platforms including four of the major five.

#### **Investor Relations**

The Fund has a monthly report which includes net performance against the RBA Cash rate as well as the FTSE All World Asia Pacific Index, along with a Fund and market commentary. The report also provides data on gross exposure by strategy and region, and contribution by strategy.

## Compliance

Pengana Capital Ltd has an Australian Financial Services Licence, No: 226566 and is a 100% subsidiary of Pengana Holdings Pty Ltd.

Compliance is the day to day responsibility of COO Katrina Glendenning, and a Compliance Committee meets quarterly, consisting of Glendenning and 2 external members, Paul Dortkamp and Amanda Lee. Compliance processes are detailed and comprehensive, with any actual breeches' cause, and corrective action, logged and tabled at board level.

## **Service Providers**

Custodian:	BNP Paribas
Prime Broker:	Deutsche Bank AG
Administrator:	BNP Paribas
Auditor:	PricewaterhouseCoopers
Legal:	DLA Piper

AUSTRALIAN FUND MONITORS Trusted Targeted Research

## **AFM Fund Review** Pengana Absolute Return Asia Pacific Fund Apr-17 +0.70

Latest 12 Months -3.72

#### **About Australian Fund Monitors**

Australian Fund Monitors (AFM) is a specialist research and information provider focusing on the Absolute Return and Hedge Fund Sector. Established in 2006, AFM holds AFS licence 324476 to provide general advice to wholesale investors only.

#### AFM Information and Research Services

AFM's Information Services provide comparative performance and factual fund data along with industry information available on www.fundmonitors.com and www.prismselect.com.

AFM Research Services include AFM Fund Reviews which provide quantitative performance information along with descriptions of various aspects of each specific fund and the fund's manager. AFM Fund Reviews do not contain financial advice but are designed to provide self-directed investors and their advisers with an accurate, balanced and verifiable description of the fund's strategy and the manager's approach to enable the reader to make an informed decision on the suitability of the product for their particular purposes.

#### **AFM FACTORS Research**

AFM FACTORS Reports consist of in depth and detailed due diligence reports on specific funds and are designed for use by the research departments of dealer groups, financial advisers, and platforms. FACTORS research provide a quantitative approach to a range of operational and due diligence factors which combined with a detailed qualitative description provides the basis for inclusion of a particular fund on the approved product lists. AFM FACTORS reports are updated guarterly.

#### AFM Research Methodology

AFM's research product and methodology has specific benefits and features which differentiates AFM Fund Reviews from other research products.

#### AFM Fund Reviews do not provide ratings or recommendations:

We believe that blanket ratings and recommendations can be misleading, and are not able to take into account the financial circumstances or objectives of individual investors.

#### AFM Fund Reviews are clearly and concisely written:

This enables investors or their advisors to understand the objective and processes behind each fund's strategy, and structure and operations of the management company. When used in conjunction with the quantitative comparison of the fund's key performance and risk indicators (KPI's) included in each Fund Review, the reader is in a better position to make an informed decision regarding the suitability of the fund for individual investor's requirements.

#### AFM Fund Reviews are updated every month:

Out of date research is potentially inaccurate research. Not only can a fund's performance and risk profile change over the course of the year (typically the cycle for much of the managed fund research available) but so can operational details and investment personnel. Each AFM Fund Review contains an expiry date, and each fund manager is not permitted to distribute out of date reviews.

#### AFM specialises in the absolute return, hedge and actively managed fund sector:

We believe that this is a specialised area of the managed fund market, and as such requires a specific focus and expertise. The seniority and experience of AFM's research team and our focus explains why we label our product as: "Trusted, Targeted Research"

#### **Disclaimer & Copyright**

The information in this report, including financial returns, strategies, and other content (collectively referred to as "Content") has been prepared and issued by Australian Fund Monitors Pty Limited (A.C.N. 122 226 724, AFSL 324476) otherwise referred to as AFM. The information and content herein does not constitute financial advice and is for general information purposes only. Users of this report or any Content of AFM's websites (the "Websites") should not act or make any financial decision without first seeking professional advice. Whilst the Content has been prepared with all reasonable care from sources which we believe are reliable, no responsibility or liability is accepted by AFM for any errors or omissions or misstatements contained herein. Any opinions, forecasts or recommendations reflect information and assumptions at the date of publication and may change without notice. In preparing the Content it is not possible to take into consideration the investment objectives, financial situation or particular needs of any individual user.

#### **Disclosure of Interest**

AFM has or may have, received fees either directly from a company itself or by a third party to provide consultancy services or corporate research. AFM has or may have interests in, or received fees either directly from a company itself or by a third party to provide consultancy services or corporate research. Australian Fund Monitors Pty Limited, its directors, employees or related parties (collectively "AFM") may have investments in, or commercial relationships with, companies or entities which are mentioned in this Report, and which might give rise to a potential conflict of interest.

#### **Copyright Protection**

All Content herein is owned by Australian Fund Monitors Pty Limited (A.C.N. 122 226 724) and is protected by copyright. You must not copy, frame, modify, transmit or distribute the content in full or in part, without seeking the prior written consent of the copyright owner. Users are prohibited from copying, distributing, transmitting, displaying, publishing, selling, licensing, creating derivative works or using any content on the web site for commercial or public purposes

Copyright © 2017 by Australian Fund Monitors Pty Limited All rights reserved.

#### **No Warranties**

AFM does not make any claims, promises, guarantees, representations or warranties regarding the accuracy, completeness or fitness for purpose of the Content. All information and content in this report is provided on an as is basis, without warranty of any kind either express or implied. It is the responsibility of the user to evaluate the accuracy, completeness or usefulness of any information, opinion, general advice or other. Furthermore, AFM does not warrant or represent that this content is error free.

## This Report is valid till June 2017